

2nd Grade 2020 I Unit N. Martinez & C. Paredes

Working at Home!







Hello, 2nd Grade!







English Classes 2020



Miss Natalia Martinez nmartinezb@saintgeorge.cl



Miss Carolina Paredes cparedes@saintgeorge.cl

I will be teaching English in these classes:

2A G1	2D G2
2B G1	2E G2
2C G2	

I will be teaching English in these classes:

2A G2	2D G1
2B G2	2E G1
2C G1	

Parents' Important Information

March 18th, 2020

Dear Parents,

Hello! We are Miss Natalia Martínez and Miss Carolina Paredes. We will be working with second graders this year.

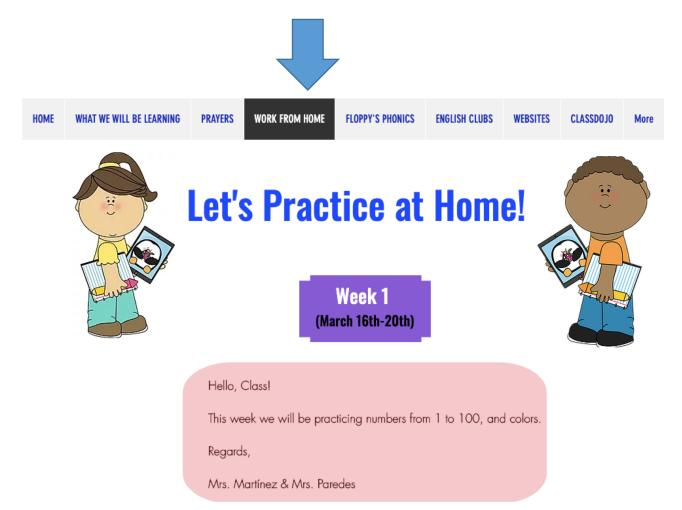
We have prepared some activities and included additional resources in our official website https://2gradestgeorge.wixsite.com/myclass so that our students can practice at home. You have to click on "Work from Home" and you will see the "Week 1" (March 16th-20th) activities. You will find a PPT file where students can review "Numbers and Colors". Also, we included some "Exit Tickets" to be printed. It would be great students can bring them when we return to school or you can send us a photo with your children's answers to our e-mails nmartinezb@saintgeorge.cl or cparedes@saintgeorge.cl by March 20th.

We will be uploading activities for next week (March 23rd-27th) on Friday. We really appreciate your support at home.

Kind Regards,

Mrs. Martínez & Mrs. Paredes

Step 1
Visit our Website and click on "WORK FROM HOME" to see "WEEK 1" activities



Step 2
When you have scrolled down the mouse, you will see the main objectives for this week.



What will we learn?



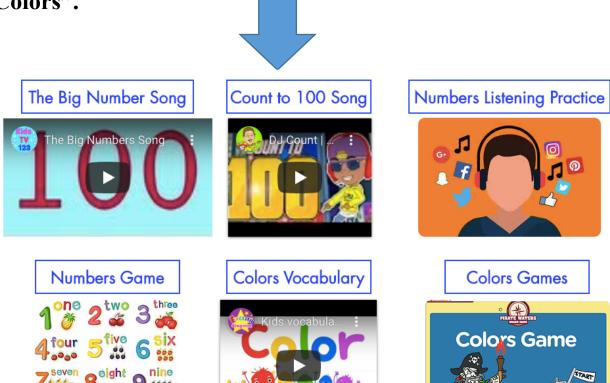
We will learn to:

- identify numbers from 1 to 100.
- write numbers and pronounce correctly.
- solve some Math exercises.
- recognize colors.



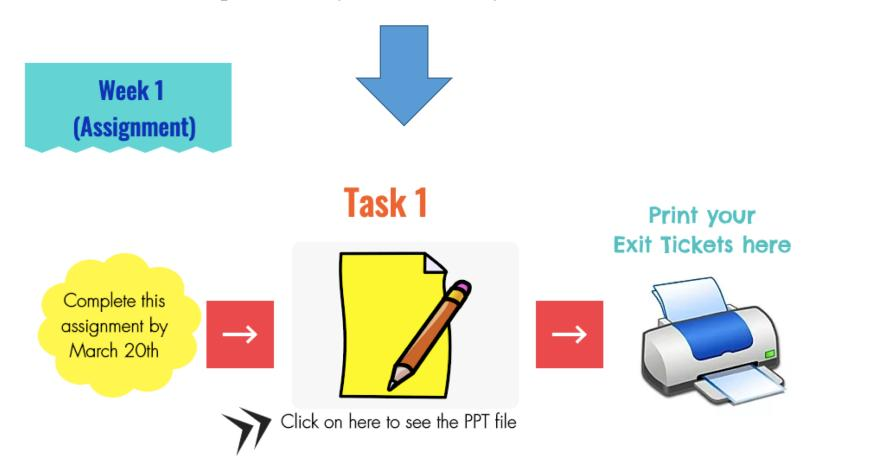
Step 3

After seeing the objectives, you will find some activities, videos and games related to "Numbers and Colors".



Step 4

Now, you will be able to complete your TASK. You can print your Exit tickets and bring them back or send us a photo with your answers by March 20th.



Step 5
If you want to continue practicing try this "CHALLENGE"







Click on here to see the PPT file

Remember... Practice makes Perfect!



